# **RTOS** and Microkernel

### Prof P.C.P. Bhatt

### Introduction to RTOS

- The first requirement is that the system response must be generated well within a stipulated time.
- > Response after the stipulated time is irrelevant.
- > A delay may result in catastrophe.

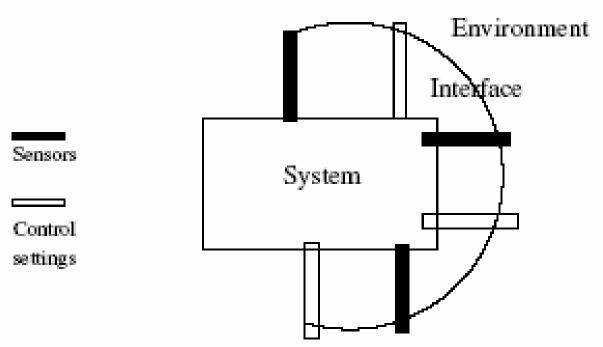
For a system which both *monitors* and *responds* to event from

its operative environment, the system responses are required

to be timely.

P.C.P Bhatt

### Characteristics of Real-Time Systems



In a real-time system the events in the environment are detected by sensors and the responses to these events are generated in a timely manner. A RTOS ensures that control ættings (in response to an event) are achieved in real-time.

#### Operative Environment for RTOS.

### **Operative Environment for RTOS**

#### The Key Factors

> Sensor

- > System
- > Environment
- > Interface

#### Typical Operating Sequence

- 1. Sense an event
- Control Settings 2. Process the data
  - 3. Decide on an action
  - 4. Take corrective action

### **Examples of RTOS**

Interactive systems

Online stock trading,

Tele-ticketing,

Life critical system

Patient monitoring systemSafety Critical system

Reactor control system

Antilock braking system (ABS)

### Why not use Unix or Windows

The general purpose OSs are Designed with no specific application in mind. (No fixed domain of operations)
These OSs are designed to enhance the *throughput*.
*Events* in these environments arise from *multiple sources* which are often unpredictable sources.
General purpose OSs stripped down to meet real time requirements.

Windows CE

Embedded Linux

### **Classification of Real Time Systems**

Consequences of failure in meeting real-time requirements.

- Hard real time disaster such as loss of life: as in a satellite launch system
- Firm real time may result in a missed opportunity: as a loss of trading opportunity – because one may miss out on the time for reconciliation of stocks.
- Soft real time degraded service quality: as in video streaming application. A frame lsot may be no major consequence.

### Architecture of Real-Time Systems

*Two important features* of the real time system:

> Almost always a *Fault tolerant design*.

> The scheduling policy must provide for

pre-emptive actions.

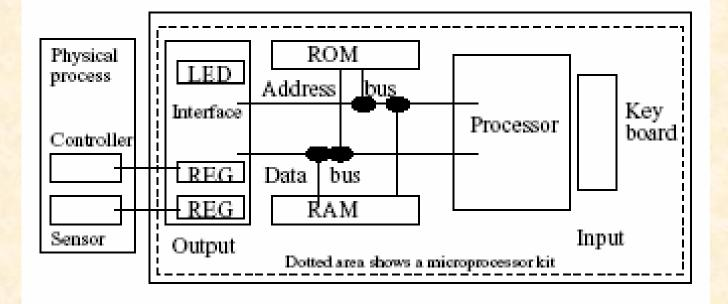
# Priority Structure for RTOS Tasks.

Low priority	Not so critical application tasks	Ea reg
Medium priority	System tasks	a ti op
High priority tasks	Application tasks of critical nature	A t a li pro It o par cor

Each task represents a thread of operation

A thread is a light weight process. It carries the parent process's context with it

# Kit-Based Embedded System Architecture



We can program the kit in machine language. The program can be directly stored in memory. On execution we observe output on LEDs. We also have some attached ROM. To simulate the operation of an embedded system input can be read from sensors and we can output to an interface to activate an actuator. We can use the timers and use these to periodically monitor a process. One can demonstrate the operation of an elevator control or a washing machine with these kits.

### Microkernel - 1

- > *Minimalist kernel* design suitable for RTOS.
- All IO requires use of *communication through kernel*, thus it is important that kernel overhead to minimum.
- Microkernel are minimal kernels which offer kernel services with minimum overheads.

The kernel used in hard real time systems are often

Micro-kernels.

### Microkernel - 2

#### The device driver functions in this context are the following:

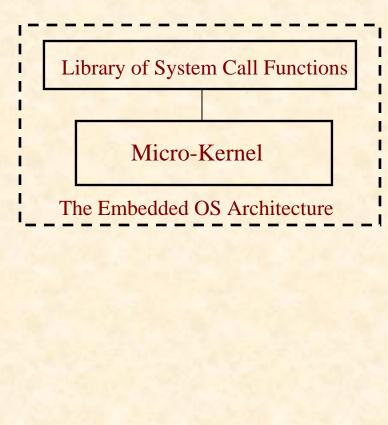


- Do the initialization when started. May need to store an initial value in a register.
- Move the data from the device to the system. This is the most often performed task by the device driver.
- Bring the hardware to a safe state, if required. This may be needed when a recovery is required or the system needs to be reset.
- Respond to interrupt service routine. The interrupt service routine may need some status information.

# Microkernel - 3

The microkernel together with this library is capable of

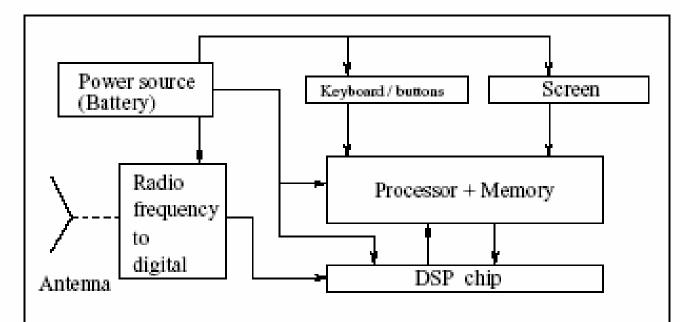
the following:



- ➢ Identify and create a task.
- Resource allocation and reallocation amongst tasks.
- Delete a task.

- Identify task state like running, ready-to-run, blocked for IO etc.
- To support task operations (launch, block, read-port, run etc.), i.e. should facilitate low level message passing (or signals communication).
- Memory management functions (allocation and deallocation to processes).
- Support preemptive scheduling policy.
- Should have support to handle priority inversion.

### OS for Hand-held Devices



Power source is usually a lithium battery. It feeds the IO devices, the DSP chip and the processor and memory modules. There is also a RF to digital signal conversion module.

#### A Typical Hand-Held Device Architecture.

### **Considerations in RTOS Scheduling**

The two most important considerations in the *RTOS Scheduling* are :

- Predictability of responses: for both synchronous as well as asynchronous inputs.
- 2. Worst case schedulability scenario analysis.

### Rate Monotonic Scheduling

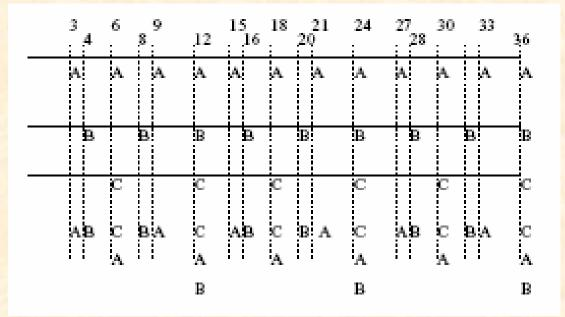
> *Periodic monitoring* and regulation.

Events are cyclic in nature.

Predictable event detection and consequent decision

on control setting.

# Rate Monotonic Scheduling : An Example



As an example, consider that events A, B and C happen with time periods 3, 4, and 6, and when an event occurs the system must respond to these. Then we need to draw up a schedule as shown in figure above.

Note that at times 12, 24, and 36 all the three tasks need to be attended to while at time 21 only task *A* needs to be attended. This particular schedule is drawn taking its predictability into account.

### Earliest Deadline First Policy

> Handles tasks with *dynamic priorities*.

Priorities determined by the proximity of the deadline

for task completion.

Cannot guarantee optimal performance.

### Earliest Least Laxity First Policy

Try to utilize the slack time which may be available to start a task.

slack\_time = dead\_line - remaining\_processing\_time

The slack defines the *laxity* of the system.

Useful for multimedia applications in multiprocessor environment.

### **Priority Inversion**

A case where a lower priority tasks holds a mutually shared resource and blocks a higher priority task.

Predictability of events get adversely affected.

### Priority Inversion : An Example - 1

Suppose we have three tasks  $t_1$ ,  $t_2$ , and  $t_3$  with priorities in the order of their index with task  $t_1$  having the highest priority. Now suppose there is a shared resource R which task  $t_3$  and task  $t_1$  share. Suppose  $t_3$  has obtained resource R and it is to now execute. Priority inversion occurs with the following plausible sequence of events.

- 1. Resource *R* is free and  $t_3$  seeks to execute. It gets resource *R* and  $t_3$  is executing.
- 2. Task  $t_3$  is executing. However, before it completes task  $t_1$  seeks to execute.
- 3. Task  $t_3$  is suspended and task  $t_1$  begins to execute till it needs resource R. It gets suspended as the mutually exclusive resource R is not available.

P.C.P Bhatt

### Priority Inversion : An Example - 2

- 4. Task  $t_3$  is resumed. However, before it completes task  $t_2$  seeks to be scheduled.
- 5. Task  $t_3$  is suspended and task  $t_2$  begins executing.
- 6. Task  $t_2$  is completed. Task  $t_1$  still cannot begin executing as resource *R* is not available (held by task  $t_3$ ).
- 7. Task  $t_3$  resumes to finish its execution and releases resource R.
- 8. Blocked task  $t_1$  now runs to completion.

The main point to be noted in the above sequence is : even though the highest priority task  $t_1$  gets scheduled using a pre-emptive strategy, it completes later than the lower priority tasks  $t_2$  and  $t_3!!$  Now that is priority inversion.

# How to tackle priority inversion?

- In the previous example the priority inversion happened because we could not schedule task t<sub>1</sub> due to conflict on a mutually exclusive resource.
- Suppose when task t<sub>1</sub> sought resource we were to temporarily raise the priority of t<sub>3</sub> to the level of t<sub>1</sub>. We can immediately see that task t<sub>3</sub> would complete and task t<sub>1</sub> will get scheduled thereafter. In other words, task t<sub>2</sub> will not be scheduled as we saw in the previous example.
- This solution mitigates the dangers that lurk from the priority inversion from happening.

P.C.P Bhatt

### Resources

- www.microsoft.com (Windows CE)
- www.linuxdevices.com (articles)
- www.linuxdoc.org
- www.gnu.org (open source information)
- www.symbian.com (hand held devices)
- > oasis.palm.com (for PalmOS)
- www.windriver.com (VX works RTOS)